

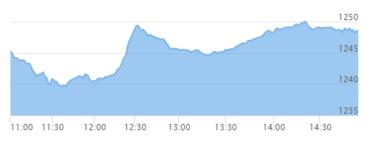
MARKET SUMM...



Asadh, 2076 Thursday

Market Summ... concerning previous day's trading Wednesday"

NEPSE Index – Wednesday



MARKET SUMMARY		
NEPSE	1,248.48	+0.22%
Total Turnover (Rs.)	368,645,669	-18.22%
Share Volume	1,138,639	-21.46%
Total Transactions	5,413	-22.01%
Total Market Cap. (Rs. Mill)	1,579,983.21	+1.82%
Floated Market Cap (Rs.Mill)	567,169.16	+2.36%

MARKET	CAP TO	O GDP RATIO	
--------	--------	-------------	--

52.53%



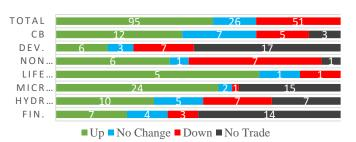
WEIGHTAGE ON MARKET CAP	
Commercial Banks	52.33%
Development Bank	5.09%
Finance	2.88%
Microfinance	6.32%
Life Insurance	7.20%
Non-life Insurance	5.57%
Hydropower	5.72%
Hotel	1.72%
Manufacturing And Processing	4.01%
Trading	0.10%
Others	7.66%
NTC	6.57%

Top Gainers	NAGRO, GLBSL, SPARS
Top Losers	SJCL, RHPL, NIBLPF
Top Stocks by Shares Traded	NCCB, PRVU, NBL
Top Stocks by Transactions	ILBS, UPPER, NCCB
Top Stocks by Turnover	ADBL; NCCB, NBL
Top Brokers by Transactions	34, 17, 6

NEPSE STATISTICS	
Average Return	16.47%
Standard Deviation	16.97%
Skewness	0.46
Kurtosis	3.51
N . NEDGET I C 2000 04 01 2070 04 22 4	1. 1.1.220

Notes: NEPSE Index from 2069.04.01 – 2076.04.22. Avg. annual trade day's 229. Lognormal return is used. Skewness shows market is asymmetrically skewed to right, indicating average return of 16.47% more affected by outliers. Further excess kurtosis shows fat tail and more peaked distribution than normal.

TRADED SCRIPTS STATS



MAJOR MARKET NEWS

- NEPSE gained by 2.75 points after experiencing fall for 4 consecutive days. Market closed at 1248.48 level on Wednesday.
- Sensitive, Float and Sensitive Float Index gained by 0.86, 0.15 and 0.3 points respectively.
- Most of the sub-indices closed green except Development Bank, Hydropower and Mutual Fund which reported a loss of 0.08%, 1.8%, and 0.35% respectively.
- Ministry of Finance directs SEBON to resolve the issue of CGT within 3 days. The base price used in the CGT calculation will be determined from the average price of shares from 2058 BS till 2076 BS based on the highest and lowest price during this period.
- NAGRO (869) and GLBSL (534) hit positive circuit, price rising by 10% and 9.88% respectively.
- SJCL (235) and RHPL (237) hit negative circuit, price falling by 9.96% and 9.89% respectively.
- 41.03% of the IPO shares of Himal Dolakha Hydropower Company Limited is subscribed.
- Price of LBBL (174)is adjusted for 17.07% bonus shares at Rs. 175.11
- 7 CHCL (508) Q4 75/76 y-o-y Net profit fell by 22.89% to Rs.71.58 crores; EPS Rs.15.04 BVPS Rs.195.81
- BOKL (262) Q4 75/76 y-o-y Net profit rose by 46.70% to Rs.1.94 arba; EPS Rs.24.04 BVPS Rs.173.72
- MPFL (114) Q4 75/76 y-o-y Net profit fell by 11.91% to Rs.90.52 lacs; EPS Rs.21.83 BVPS Rs.152.44
- SAEF (9.62) is distributing 10% cash dividend for the FY 2075/76 to its unit holders.

Major Events (Today)

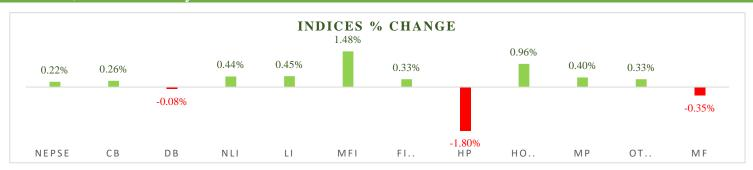
- **NFO Alert:** SIGS2 worth Rs.1.40 billion (140 million units at Rs.10 each). Issue open from today.
- NFO Alert: NMB 50 worth Rs.1.20 billion (120 million units at Rs.10 each). Issue date extended.
- **NFO Alert:** NIC ASIA Balance Fund worth Rs.1.25 billion (125 million units at Rs.10 each). Extended
- IPO Alert: 7,672,210 units IPO Issue of Himal Dolakha Hydropower Company Ltd.
- **Auction Alert:** SWBBL is selling its 377457.5 units promoter shares via auction.
- Right Alert: 100% right shares of GILB is open for issuance till 23rd Bhadra.
- **Right Alert:** 100% right shares of WOMI is open for issuance till 11th Bhadra
- **Right Alert:** 865% right shares of MPFL is open for issuance till 26th Shrawan.



MARKET SUMM...



23rd Asadh, 2076 Thursday



Volatile Stock					
SMFBS	(805)	17.39%			
NAGRO	(869)	14.75%			
ILBS	(490)	14 42%			

Stock Movement						
STC	(527)	Highest till now				
JOSHI	(74)	Lowest till now				
BARUN	(86)	Lowest till now				

Highest Vo	olume — D	ay 4 (Week 4)
ADBL	(435)	517,790 units
NBL	(331)	467,860 units
NMBSF1	(11.00)	243,831 units

Sectorial Outlooks				
Bullish	Bearish			
Life Insurance	Hydropower			
Banking	Manu. And Pro.			

Stock Pick				
Up Pick	Down Pick			
GLICL	CHCL			
LLBS	API			

Finar	ncial Metric	S								
S.N.	Ticker	LTP	EPS	BVPS	P/E	P/B	ROE	NPL	CAR	Remarks
1	LBL	217	17.67	141.67	12.28	1.53	13.25%	1.11%	11.33%	-
2	NUBL	895	61.62	235	14.52	3.81	29.15%	1.17%	12.20%	-
3	MPFL	114	21.83	152.44	5.22	0.75	15.95%	4.51%	25.51%	864.469% right shares
4	MSMBS	533	22.68	138	23.50	3.86	17.78%	2.55%	13.26%	-
5	UMB	878	47.43	164.96	18.51	5.32	34.95%	1.63%	9.93%	-

Note: If asterisk sign (*) financial metrics denotes Quarter 3 75/76 data, otherwise financial metrics are of Quarter 4 75/76 data.



Date / Time	22.04.2076
Close	1248.48
Open	1245.20
High	1249.99
Low	1239.55
Bollinger Bands Top (20,2,ma,y)	1282.96
Bollinger Bands Median (20,2,ma,y)	1261.83
Bollinger Bands Bottom (20,2,ma,y)	1240.70
RSI (14)	42
MA (35), ma, 0)	1258.97
MACD (12,26,9)	-3
Signal macd (12,26,9)	-1
macd (12,26,9)_hist	-2

Indicators used: Bollinger Bands, MACD, RSI, Moving Average (35 days) Volume

 Global
 SENSEX
 NIFTY
 S&P 500
 DJIA
 NIKKEI 225

 Indices
 36,690.50 (-0.77%)
 10,855.50 (-0.85%)
 2,881.77 (+1.30%)
 26,029.52 (+1.21%)
 20,516.56 (-0.33%)



Disclaimers: This MARKET SUMM is prepared to timely update the market participants about the Nepalese stock market before the Market opens for the day. The information and data herein should not be construed as an investment advice or recommendation. Should the investors choose to act based on this report, it shall be entirely at their own risk and KCL Astute shall not be liable, for any loss or damages incurred thereby. Unless otherwise specifically stated, the above data concerns the previous trading day.

KCL Astute Capital Limited

Address: Sundar Bhawan, Hattisar, Kathmandu Contact No. 977-1-4429149 | 4429150,

Email: info@kclastute.com